

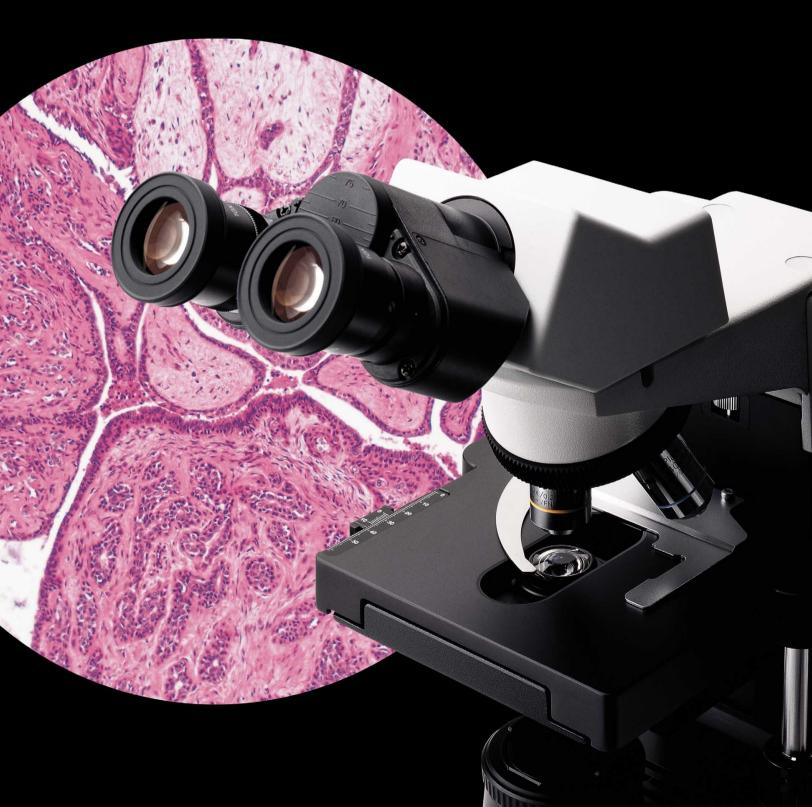
Your Vision, Our Future

BIOLOGICAL MICROSCOPE

CX31 CX2 SERIES

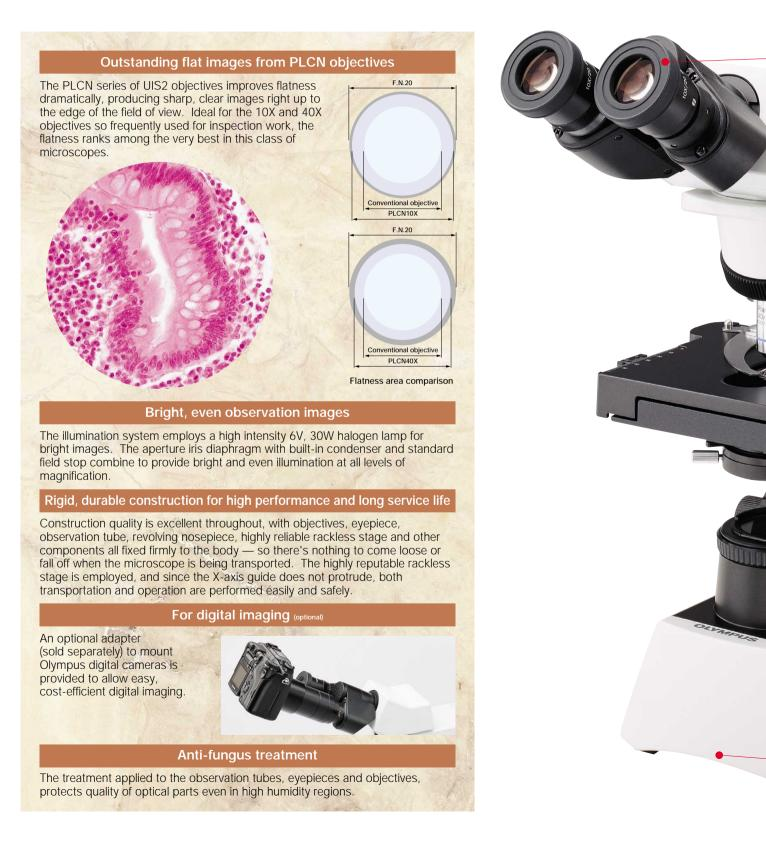


New standards of sharpness, clarity and flatness



Advanced optical performance wit

The Olympus CX2 microscopes, which have gained an outstanding worldwide reputation in many medical and educational arenas, now evolve with new UIS2 infinity optics. The CX31 microscopes improve all-round performance and offer excellent cost-efficiency.



h excellent cost-efficiency.



UIS2 eyepiece

Provides wide field of view (F.N. 20) and allows easy observation with eyeglasses.

Observation tube (Binocular/Tilting binocular)

Diopter adjustment is performed via the knurled collar on the left eyetube. Wide interpupillary distance adjustment (48-75mm) ensures the best and most comfortable observation conditions for every user. Tilting binocular is also available for your comfortable posture in operation.

Quadruple inward-facing revolving nosepiece

Complies with a wide range of magnifications, allows unrestricted use of the space in front of the objectives and makes it easy to confirm observation magnifications.

Coarse upper limit stopper

Locks the upper position of the stage, preventing contact between the objective and the specimen in high magnification observations.

UIS2 objectives

4X, 10X, 40X and 100X PLCN objectives, providing world-class image flatness.

Rackless stage

Rack-free stage with no side protrusions. Low-positioned control knob allows smooth and comfortable specimen movement. Scale gradations are in white lettering on a black background.

Light intensity adjustment

Continuous light adjustment is possible.

Abbe condenser

An Abbe condenser, with N.A. 1.25 and built-in aperture diaphragm, provides the

appropriate diaphragm setting to suit different specimens and magnifications.

Field stop

Frame integrated, with ability to accept a ø45mm filter.

Coaxial coarse/fine focusing knob

The coaxial coarse/fine focusing knob allows each operator to adjust the torque for coarse focusing operations. Focusing is smooth and easy, with the user's hands placed on the desk.

Stage handle with tactile grips

Tactile grips are fitted to the X and Y stage controls to provide a "light touch" stage movement.

Highly rigid frame

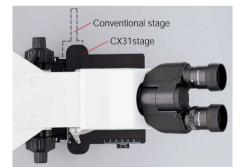
Extra rigid frame withstands frequent use and repositioning.

Hand grips for easy portability

Convenient hand grips at the front and back of the frame make it easy to carry the microscope.



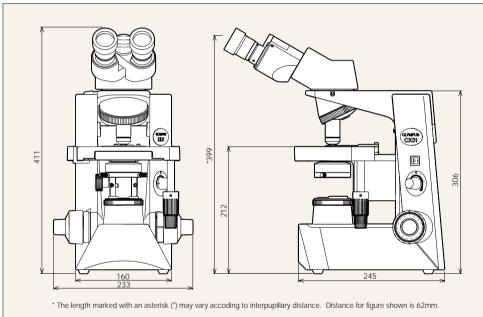




Cussifications

Item		CX31	
Optical system		UIS2 (Universal Infinity-corrected) optical system	
Illumination		Built-in transmitted Koehler illuminator 6V30W halogen bulb 100-120V/220-240V~ 0.85/0.45A 50/60Hz	
Focusing		•Stage height movement by roller guide (rack & pinion) •Stroke per rotation: 36.8mm •Full stroke range: 25mm •Upper limit stopped by simplified pre-focusing dial •Tension adjustment on coarse focus adjustment knob	
Revolving nosepiece		Fixed quadruple nosepiece with inward tilt	
Observation tube	Туре	Binocular	Tilting binocular
	Field number	20	18
	Tube inclination	30°	30°—60°
	Interpupillary distance adjustment range	48—75mm	48—75mm
Stage	Size	188(W) X 134(D)mm	
	Movement range	76mm X-direction X 50mm Y-direction	
	Specimen holder	Double slide holder	
	Rubber grip	Equipped as standard	
Condenser	Туре	Abbe condenser, with built-in daylight filter	
	N.A.	1.25 with oil immersion	
	Aperture iris diaphragm	Built-in	
Dimensions & weight		233(W) X 411(H) X 367.5(D)mm, approximately 8kg (approximately 17.6 lb.)	

Dimensions



Objectives, Plan Achromat

PLCN	Numerical Aperture (N.A.)	Working Distance (W.D.)			
4 X	0.10	18.5mm			
10X	0.25	10.6mm			
40 X	0.65	0.6mm			
100 X O	1.25	0.13mm			
Eyepiece					

yepiece	
---------	--

(Unit: mm)

	Field Number (F.N.)
10X (Binocular)	20
10X (Tilting binocular)	18



Environmentally-friendly product All optical components in CX31 microscope use lead-free eco-glass.

Specifications are subject to change without any obligation on the part of the manufacturer.



OLYMPUS CORPORATION ne, Shinjuku-ku, Tokyo, Japan OLYMPUS EUROPA GMBH Postfach 10 49 08, 20034, Hamburg, Germany OLYMPUS AMERICA INC. Two Corporate Center Drive, Melville, NY 11747-3157, U.S.A. Vio Corporate Center Drive, Melville, NY 11/47/3107, 3007, 3007
OLYMPUS SINGAPORE PTE LTD,
491B River Valley Road, #12-01/04 Valley Point Office Tower, Singapore 248373



ISO14001 Certification Design and production at the OLYMPUS CORPORATION Ina Plant conforms with ISO14001 specifications for

OLYMPUS AUSTRALIA PTY. LTD. 31 Giby Road, Mt. Wavefley, VIC 3149, Melbourne, Australia. OLYMPUS LATIN AMERICA, INC. 6100 Blue Lagoon Drive. Suite 390 Miami. FL 33126-2087, U.S.A.



PRINTED WITH SOY INK, Waterless printing system with soy ink.

OLYMPUS UK LTD. 2-8 Honduras Street, London EC1Y OTX, United Kingdom.