









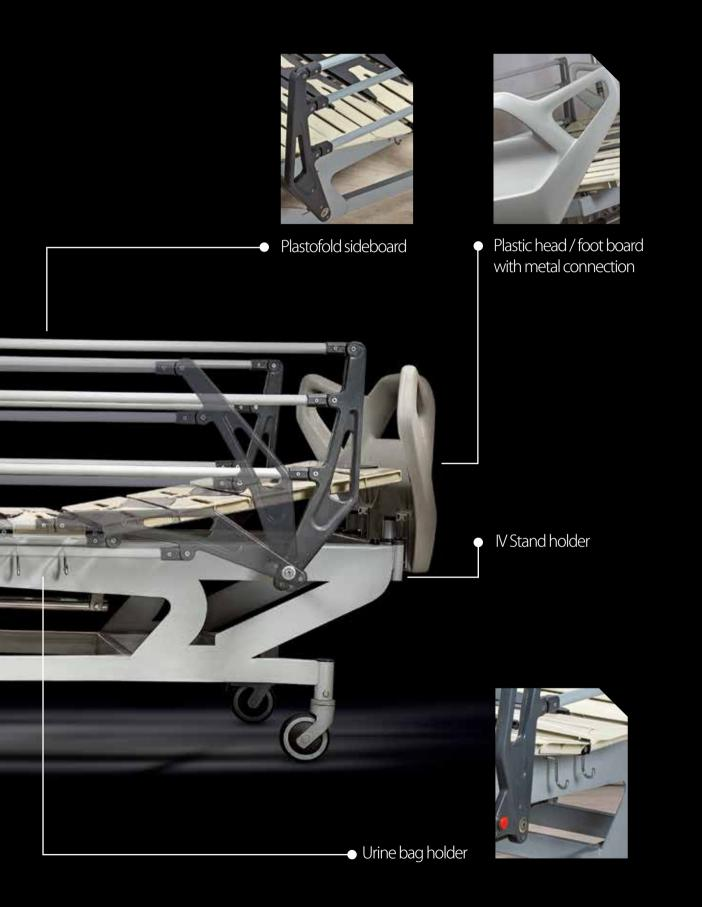


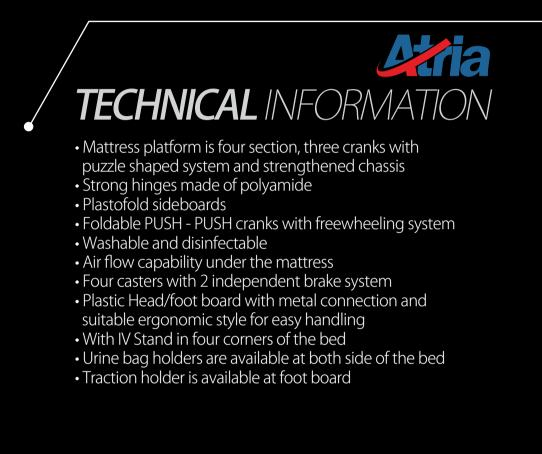


Atria is a new mechanical hospital bed with a unique design. The strength platform has a distinct design. This puzzle shaped platform includes plastic segments which is aligned on a chassis. SINA's recent innovation in adjusting the Backrest and Knee raise is PUSH - PUSH Cranks which is user friendly. These special cranks with freewheeling system warn the user when are in Max. Min angle. Special ergonomic designed Head/ Foot board is another features. Plastofold side rails are completely safe and user friendly.



Independent break castors












- Overall 229 x 102 x 59 (cm)
- Mattress platform 200 x 90 (cm)
- Backrest angle 0 85
- Knee raise angle 0 35
- Casters 125mm
- Weight 90 kg
- Max. load 250kg

## Standards

- 60601-1 IEC
- 60601-2-38 IEC
- ISO 9001
- ISO 13485





20m st. of 33, North 3rd 30m st., 1st 45m st. Salimi Ind. town, Tabriz - Azarshahr road, Iran - Tabriz www.sinabed.com info@sinabed.com Tel: +98(41) 34 32 92 42 Fax: +98(41) 34 32 92 43